LDA-133 Lab Brick® Digital Attenuator

10 – 13000 MHz Frequency | 63 dB Attenuation Range | 0.5 Step Size

Features/Benefits

- Reliable and Repeatable solid state digital attenuation
- Includes GUI, Windows and Linux SDK, LabVIEW driver
- Programmable attenuation ramp and fading profiles
- Operate multiple devices directly from a PC or self powered hub
- Easily portable USB powered device
- Sized to fit into a single rack unit for ATE applications

Applications

- WiFi, WiFi 6, 3G, 4G, 5G, LTE, DVB, Microwave Radio Fading Simulators
- Engineering/Production Test Labs
- Automated Test Equipment (ATE)



The Lab Brick LDA series of Digital Attenuators bring affordability, functionality, reliability and simplicity to the microwave test bench. The LDA products range from 6 MHz to 20 GHz with input level tolerance to 2 Watts and step size as small as 0.1 dB.

Lab Bricks use a native USB HID interface to avoid the difficulties inherent in using older serial or IEEE-488 interfaces implemented over USB. As a result, Lab Brick users can get to work faster without having to install kernel level drivers, and Lab Brick devices can be easily used on any system that supports USB HID devices, including low cost embedded computers using Linux or similar operating systems.

The LDA-133 Digital Attenuator is a bidirectional, 50 Ohm step attenuator. The LDA-133 provides fast attenuation changes from 10 to 13000 MHz with a step size of 0.5 dB and 63 dB of control range. The attenuators are easily programmable for fixed attenuation, swept attenuation ramps and fading profiles directly from the included Graphical User Interface (GUI). Alternatively, for users wishing to develop their own interface, Vaunix supplies LabVIEW drivers, Windows API DLL files, Linux drivers, Python examples and much more.



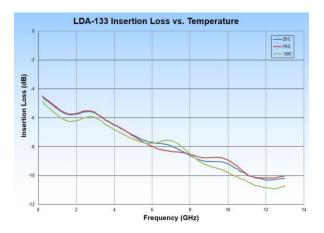
LDA-133 Specifications

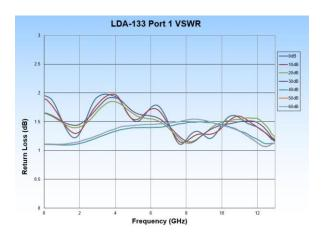
Parameter	Test Conditions	Min	Тур	Мах
Frequency Range (MHz)		10		13000
Impedance (Ω)			50	
Attenuation Range (dB)		63		
Step Size (dB)		0.5		
Insertion Loss (dB)	< 2 GHz		6	7
	< 6 GHz		8	9
	< 13 GHz		10	11.5
Attenuation Accuracy (dB)	+25 °C		1.5	3.5
	-30 °C to +70 °C		2	4
Switching Speed (ns)			50	
Maximum Input Level (dBm)	<1 GHz		12	
	1 – 13 GHz		22	
Input IP3 (dBm)		40	45	
VSWR			1.5:1	

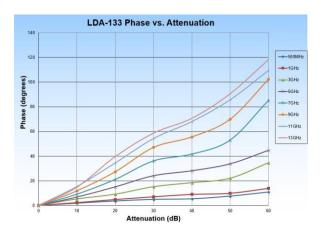
Parameter	Test Conditions/Notes		
Power Requirements	From the USB connection	+5 VDC 75 mA	
Environmental	Operating Temperature	-30 °C to +70 °C	
	Relative Humidity (non-condensing)	<95%	
Physical Connections	Power and Control	USB Type B – female	
	RF Connectors	SMA – female	
Operating Modes	Manual Attenuation Control Swept Attenuation – uni/bi directional – one time/repeat Profile		
Mechanical	Size	4.27 x 1.97 x 0.86 inches 108.5 x 50 x 21.8 millimeters	
	Weight	0.4 pounds 0.182 kilograms	

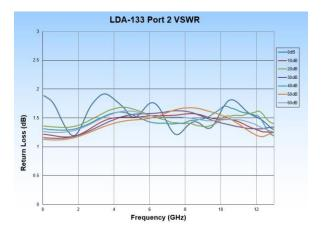


LDA-133 Performance Plots

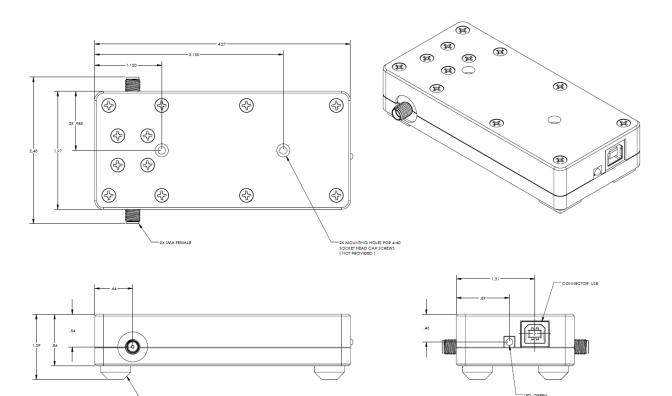












LDA-133 Software Interface

4X RUBBER FEET

